

Approved by AICTE, Recognised by Govt. & Affiliated to VTU Karnataka, INDIA

Accredited at the ``A'' level by NAAC

Dwarakanagar Bagalur Main Road, Yelahanka Bengaluru - 560 063, INDIA

Tel. : +91-80-2847 8388 / 2847 8423 E-mail : info@brindavancollege.com

Web: www.brindavancollege.com

Student Satisfaction Survey Committee for the Academic Year 2021-22

Date: 23-11-2021

Brindavan College of Engineering, as its endeavor to impart quality education and to develop a learner centric environment has constituted Student Satisfaction Survey_committee. The objective of this committee is to evaluate regarding Teaching – Learning and Evaluation, which will help to upgrade the quality in higher education. The committee shall analyze survey collected and develop a report without any bias and submit the same to the authorities for further action. The committee shall meet once in a six months and as and when required.

SI.	Name and Designation	Nature
No.		, 8 , 8
1.	Dr. Rajashekar Patil, Principal	Chairperson
2.	Dr. Brahmananda, HOD-Civil	Member
3.	Dr. Anitha M, HOD- ECE	Member
4.	Dr. Basavaraju G C, HOD-Maths	Member
5.	Dr. Vara Prasad Kaviti, HOD-ME	Member
6.	Dr. Dinesh S, HOD-ISE	Member
7.	Prof. Meenakumari K S, HoD-CSE	Member
8.	Dr. Manju S, HOD-Chemistry	Convener
9	Prof. Venugopal A R, HOD-Physics	Coordinator

IQAC Coordinator



Dwarakanagar, Bagalur Main Road, Yelahanka, Bengaluru – 560063Affiliated to VTU Belagavi, Approved by AICTE, New Delhi, India
Accredited 'A' level by NAAC

Student Satisfaction Survey Committee for the Academic Year 2021-22

Date: 24.07.2022

<u>Circular</u>

Sub: Meeting of members of the Satisfaction Survey committee on for the academic year 2021-22.

The meeting of the Student Satisfaction Survey_committee for the year 2021-2022 is scheduled to be held in Principal's office on **28-07-2022** at **3:00 PM** under the chairmanship of Dr.Rajashekar Patil, Principal, Brindavan College of Engineering. All committee members are requested to attend the meeting on that day.

Satisfaction Survey committee

Sl.	Name and Designation	Nature
No.		
1.	Dr. Rajashekar Patil, Principal	Chairperson
2.	Dr. Brahmananda, HOD-Civil	Member
3.	Dr. K Chenna Reddy, HOD- ECE	Member
4.	Dr. Basavaraju G C, HOD-Maths	Member
5.	Dr. Vara Prasad Kaviti, HOD-ME	Member
6.	Dr. Bhagappa , HOD-ISE	Member
7.	Prof. Meenakumari K S, HoD-CSE	Member
8.	Dr. Manju S, HOD-Chemistry	Convener
9	Prof. Venugopal A R, HOD-Physics	Coordinator

IQAC Coordinator

Copy to:

- 1) Principal, Brindavan College of Engineering
- 2) All HOD's, Brindavan College of Engineering
- 3) Administrative office, Brindavan College of Engineering
- 4) Management, Brindavan College of Engineering



Dwarakanagar, Bagalur Main Road, Yelahanka, Bengaluru – 560063 Affiliated to VTU Belagavi, Approved by AICTE, New Delhi, India Accredited 'A' level by NAAC

Student Satisfaction Survey committee

Minutes of the meeting held on 28-07-2022

The following points were discussed in the meeting and principal sir greeted everyone

- The college has a standardized appraisal system for Student Satisfaction Survey committee from students.
- The survey was evaluated based on the Teaching Learning and Evaluation, which will help to upgrade the quality in higher education
- Student Satisfaction Survey from students has been collected and percentage is calculated based on each questionnaire
- The committee collected a minimum of 30% responses from the students.
- The survey form is analyzed from the students and the same was submitted to the management and to the board of members for further action.

Copy to:

- 1) Principal, Brindavan College of Engineering
- 2) Management, Brindavan College of Engineering

IOAC Coordinator



Dwarakanagar, Bagalur Main Road, Yelahanka, Bengaluru – 560063 Affiliated to VTU Belagavi, Approved by AICTE, New Delhi, India Accredited 'A' level by NAAC

Student Satisfaction Survey 2021-2022

The student satisfaction survey conducted for the academic year 2021-2022. This survey includes all the questionnaire has been framed based on the recommended by NACC. In this survey 382 students were participated and submitted the student satisfaction survey out of 910 students.

Student Satisfaction Survey Key Indicator - 2.7.1

Under Criterion II of Teaching – Learning and Evaluation
(Includes the questionnaire suggested by National Assessment and Accreditation Council (NAAC))

A student will have to respond to all the questions given in the following format with her/his sincere effort and thought. Her/his identity will not be revealed.

- A) Please confirm this is the first and only time you answer this survey.
 - a) Yes b) No
- B) Age:
- C) Gender: a) Female
- b) Male
- c) Transgender
- D) What degree program are you pursuing now?
 - a) Bachelor's
- b) MBA
- c) MCA d) M.tech-CV


Instructions to fill the questionnaire

All questions should be compulsorily attempted.

- Each question has five responses, choose the most appropriate one.
- The responses given by the students for the questionnaire provided to the students are given below.

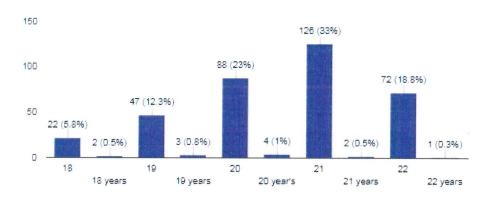
A) Please confirm this is the first and only time you answer this survey.

382 responses



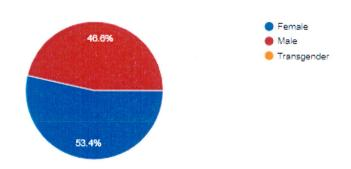
B) Age:

382 responses

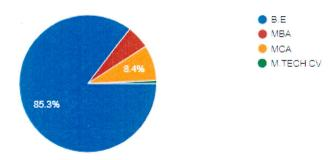


C) Gender:

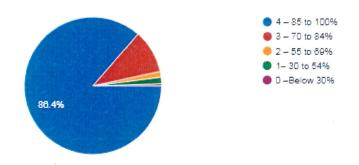
382 responses



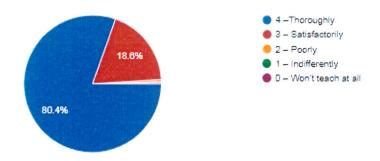
D) What degree program are you pursuing now? 382 responses



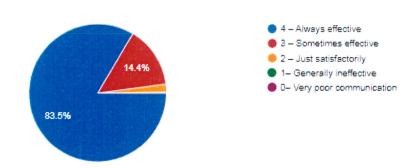
1. How much of the syllabus was covered in the class? 382 responses



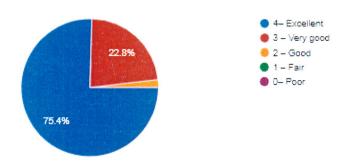
How well did the teachers prepare for the classes? 382 responses



3. How well were the teachers able to communicate? 382 responses

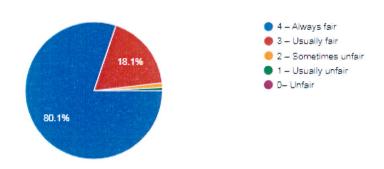


4. The teacher's approach to teaching can best be described as 382 responses



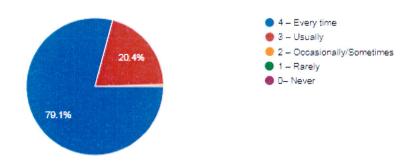
5. Fairness of the internal evaluation process by the teachers.

382 responses



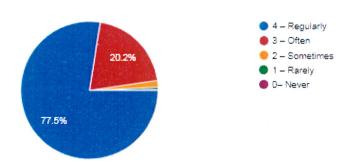
6. Was your performance in assignments discussed with you?

382 responses



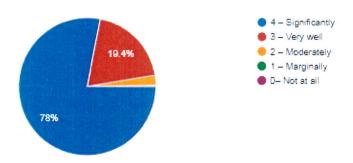
7. The institute takes active interest in promoting internship, student exchange, field visit opportunities for students.

382 responses



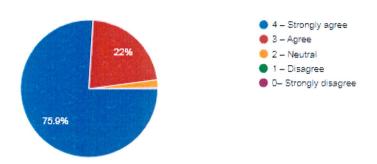
8. The teaching and mentoring process in your institution facilitates you in cognitive, social and emotional growth.

382 responses



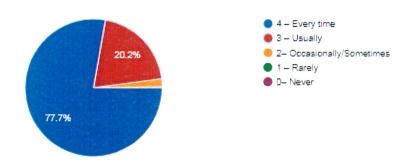
9. The institution provides multiple opportunities to learn and grow.

382 responses

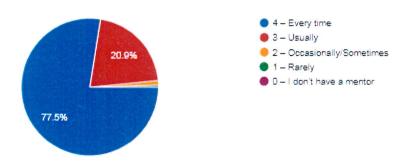


10. Teachers inform you about your expected competencies, course outcomes and programme outcomes.

382 responses

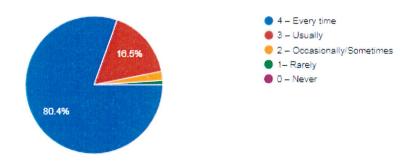


11. Your mentor does a necessary follow-up with an assigned task to you 382 responses



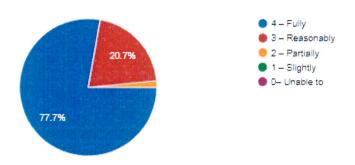
12. The teachers illustrate the concepts through examples and applications.

382 responses

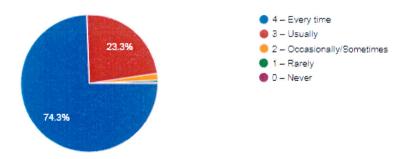


13. The teachers identify your strengths and encourage you with providing right level of challenges.

382 responses

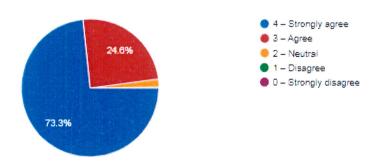


14. Teachers are able to identify your weaknesses and help you to overcome them 382 responses



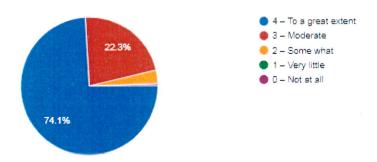
15. The institution makes effort to engage students in the monitoring, review and continuous quality improvement of the teaching learning process.

382 responses



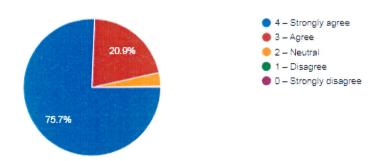
16. The institute/ teachers use student centric methods, such as experiential learning, participative learning and problem solving methodologies for enhancing learning experiences.

382 responses



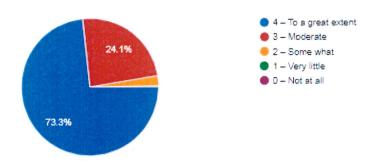
17. Teachers encourage you to participate in extracurricular activities.

382 responses



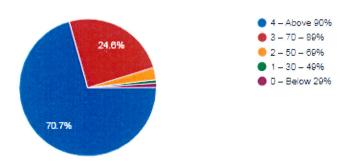
18. Efforts are made by the institute/ teachers to inculcate soft skills, life skills and employability skills to make you ready for the world of work.

382 responses

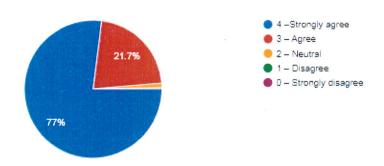


19. What percentage of teachers use ICT tools such as LCD projector, Multimedia, etc. while teaching.

382 responses



20. The overall quality of teaching-learning process in your institute is very good. 382 responses



In 21-21 academic year 382 students were participated and 294 (77%) students are responded to strongly agree with the statement that the quality of teaching learning process in the college is very good.

IQAC Coordinator

TABL